

AAFCO PT Feed Scheme Number of Labs by Country (28) in 2020.

North America
UNITED STATES 128
CANADA 22
MEXICO 1

Central America
COSTA RICA 1

Europe	AU.
SPAIN	3
NORWAY	4
GERMANY	3
ITALY	2
SWITZERLAND	2
UK	3
IRELAND	1

Asia	
CHINA	9
SOUTH KOREA	16
VIETNAM	9
PHILIPPINES	10
INDONESIA	5
THAILAND	3
ISRAEL	1
MALAYSIA	1
PAKISTAN	2
SINGAPORE	1

South America

ARGENTINA 1

BRAZIL 3

ECUADOR 2

URUGAUY 1





Australasia
NEW ZEALAND 4

116 Labs Outside US

AAFCO PTP Number of Labs by Country (2020)

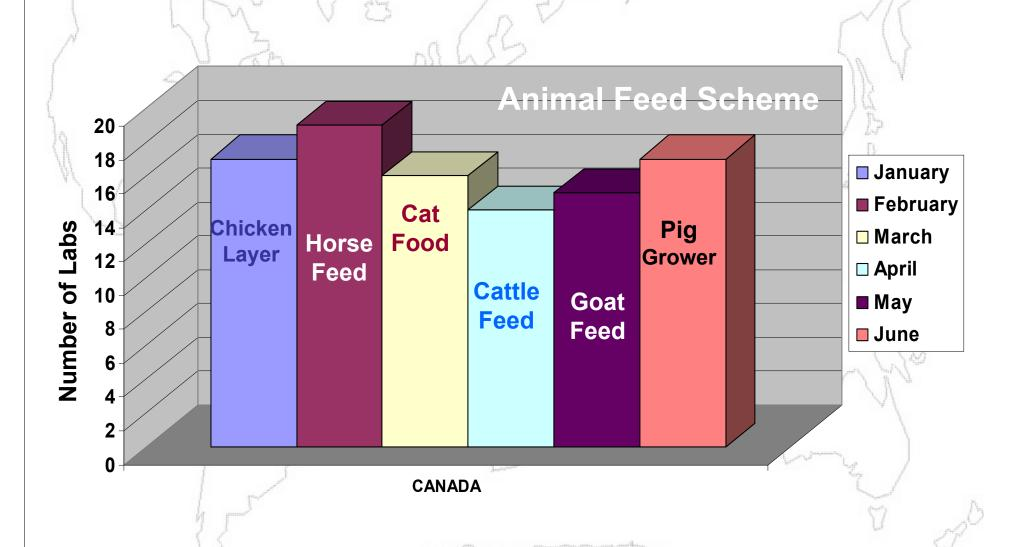
Other Schemes

Pet Food Scheme (~152 Samples)		
Country (8)	#	
UNITED STATES	62	
CANADA AF	CO A 4	
THAILAND	4	
ITALY OFF	od Schene 2	
AUSTRALIA	1	
CZECH REPUBLIC	1	
NEW ZEALAND	1	
SOUTH AFRICA	1	

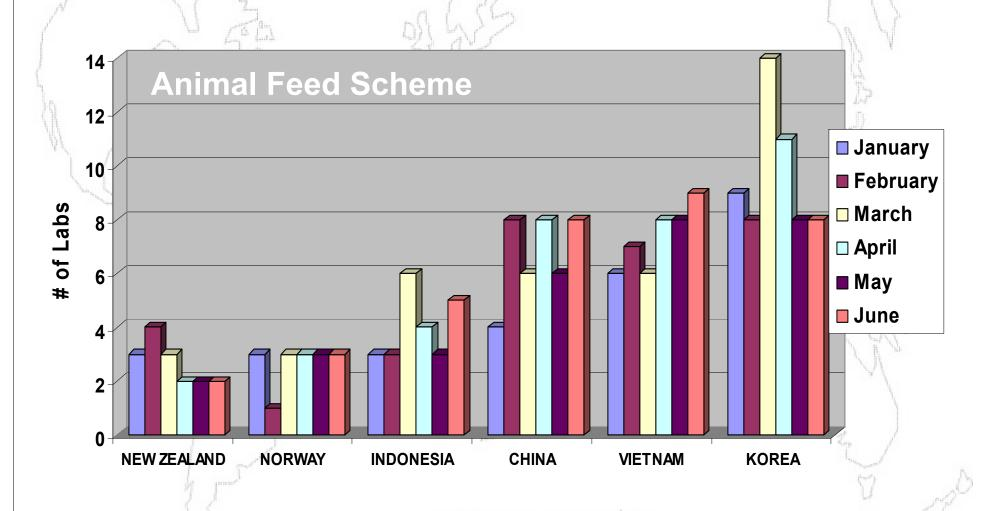


Mycotoxin Scheme (~154 Samples)		
Country (16)	#	
UNITED STATES	49	
CANADA	7	
CHINA	4	
BRAZIL	1	
SOUTH KOREA	2	
EGYPT	1	
UK	1	
INDONESIA F	20 A ₂ 1	
ISRAEL T	2	
ITALY $\frac{Z}{Z_{O_{f_{O_{x}}}}}$	tins School 1	
MEXICO	rins Scr 1	
NORWAY	1	
PAKISTAN	1	
SOUTH AFRICA	2	
THAILAND	1	
UAE	2	

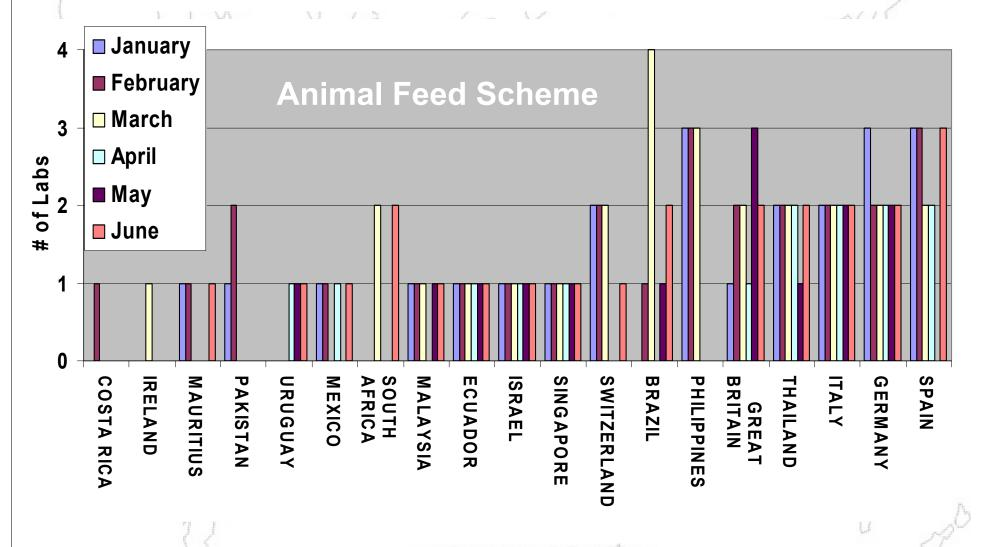
of Labs Submitting Data by Country and Month How Does COVID-19 Affect Lab Participation



of Labs Submitting Data by Country and Month Trying to Spot Effect of COVID Closures



of Labs Submitting Data by Country and Month Low Lab Count Countries



of Labs Submitting Data in USA by Month Trying to Spot Effect of COVID Closures

